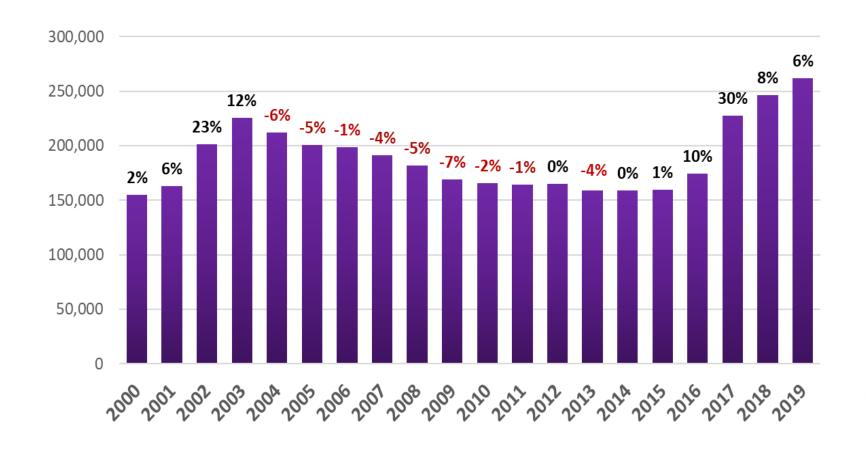
# BUSINESS FINLAND

# Netherlands Market Review



## **DUTCH OVERNIGHTS IN FINLAND**



### Year 2019

**8**<sup>th</sup> in country rankings with a **4% share** of foreign overnights

Average change 2000-2019: +3%

Change 2019 compared to 2000: +69%

Share of overnights by regions 2019









29%

12%

12%

47%

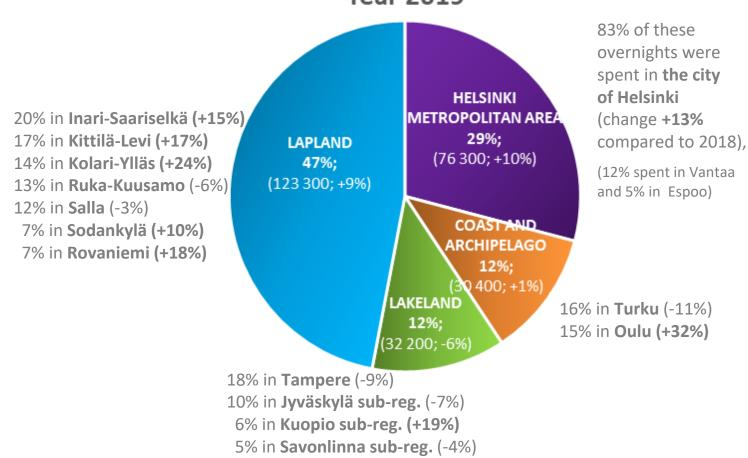
# **DUTCH OVERNIGHTS IN FINLAND / YEAR 2019**

Year 2019

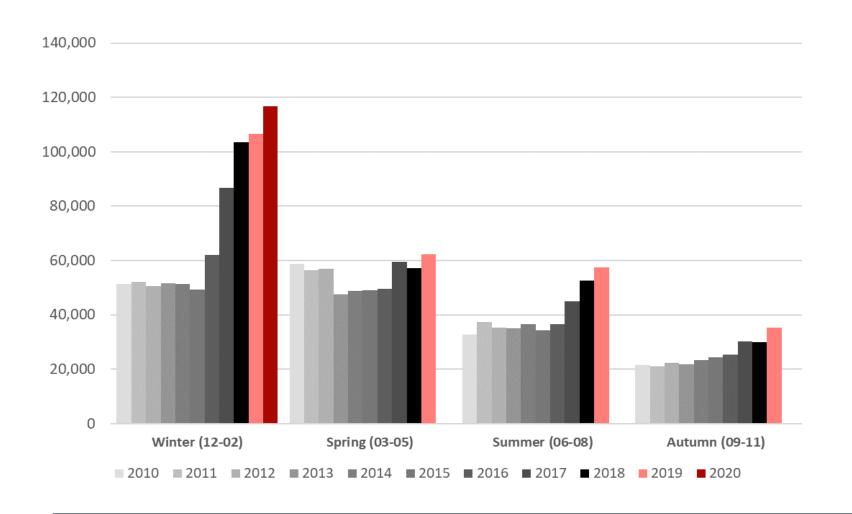
262 000 overnights in total

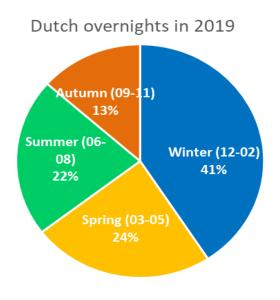
+6% compared to 2018 (+15% compared to 2017)



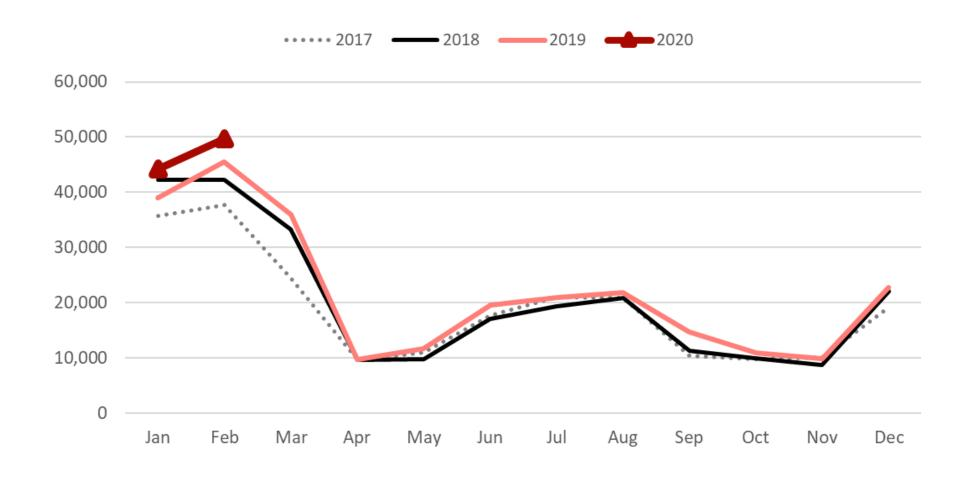


# **DUTCH OVERNIGHTS IN FINLAND BY SEASON**





# **DUTCH MONTHLY OVERNIGHTS IN FINLAND 2017-2020**

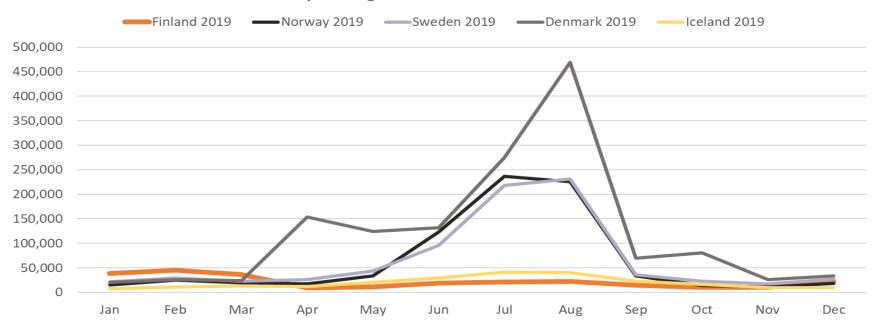






# DUTCH MONTHLY OVERNIGHTS IN THE NORDIC COUNTRIES IN 2019

#### Monthly overnights in the Nordic countries in 2019



Monthly change in Dutch overnights 2019/2018													
	Jan	Feb	Mar	Apr	May	Jun	Jul	Aug	Sep	Oct	Nov	Dec	Year
Denmark	0%	8%	-11%	54%	-30%	12%	12%	7%	8%	6%	-1%	11%	6%
Finland	-8%	8%	8%	1%	18%	14%	8%	5%	29%	9%	13%	3%	6%
Iceland	-10%	-3%	9%	5%	-2%	3%	4%	8%	3%	30%	21%	21%	6%
Norway	-11%	0%	-8%	28%	0%	0%	6%	8%	3%	20%	10%	19%	5%
Sweden	12%	-1%	-2%	5%	-10%	8%	11%	10%	2%	0%	-1%	23%	7%



VISIT FINLAND Denmark: Hotels, holiday resorts, camping sites and youth hostels, AND marinas & holiday cottages

Finland: Hotels, youth hostels, holiday villages and camping sites

Iceland: Hotels, youth hostels, holiday centres, and camping sites, AND guesthouses, apartments, sleeping-bag facilities, lodges in wilderness and private-home accommodation Norway: Hotels, youth hostels and camping sites, AND holiday dwellings

Sweden: Hotels, youth hostels, holiday villages and camping sites, AND commercially arranged rentals in private cottages or apartments

### Source: D2 Digital Demand

Netherlands Top Microbrandtags

**2019** 

**2018** 

### **Dutch travelers**' **Internet searches**

- 142 400 travel-related Internet searches concerning Finland
- +28 % compared to previous year

