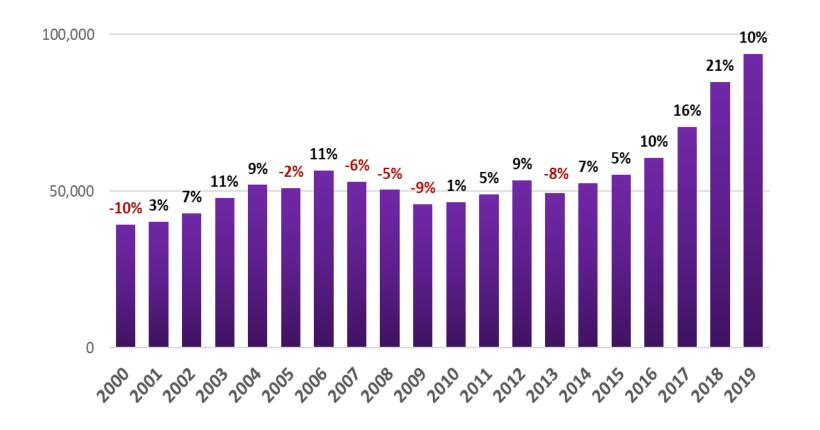
BUSINESS FINLAND

Belgium Market Review



BELGIAN OVERNIGHTS IN FINLAND



Year 2019

19th in country rankings with a **1% share** of foreign overnights

Average change 2000-2019: +4%

Change 2019 compared to 2000: +139%

Share of overnights by regions 2019









41%

12%

11%

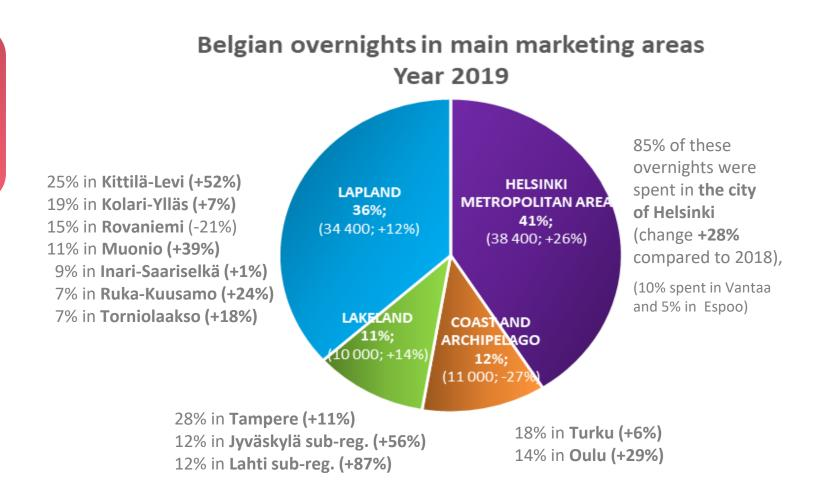
36%

BELGIAN OVERNIGHTS IN FINLAND / YEAR 2019

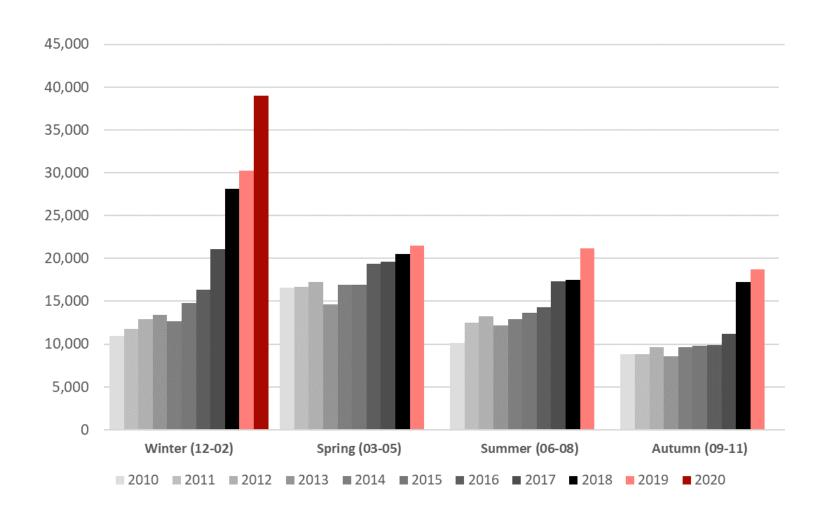
Year 2019

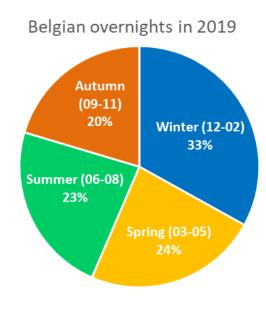
93 700 overnights in total

+10% compared to 2018 (+33% compared to 2017)

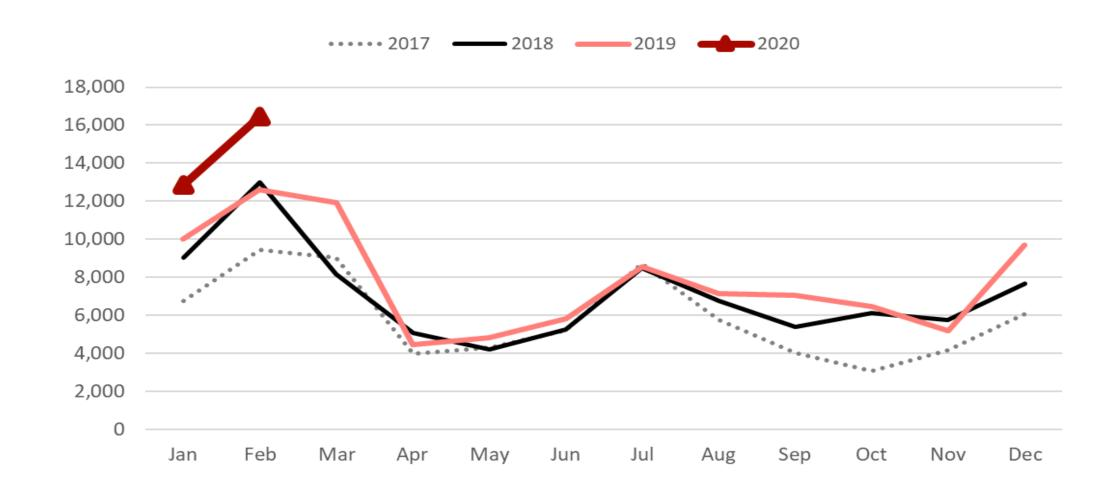


BELGIAN OVERNIGHTS IN FINLAND BY SEASON





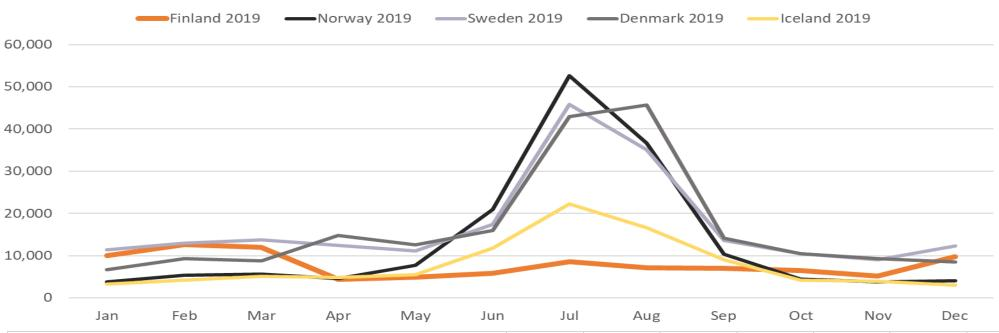
BELGIAN MONTHLY OVERNIGHTS IN FINLAND 2017-2020





BELGIAN MONTHLY OVERNIGHTS IN THE NORDIC COUNTRIES IN 2019

Monthly overnights in the Nordic countries in 2019



Monthly change	e in Belgian o	vernights 2	019/2018										
	Jan	Feb	Mar	Apr	May	Jun	Jul	Aug	Sep	Oct	Nov	Dec	Year
Denmark	22%	38%	19%	10%	10%	8%	-5%	7%	21%	6%	-4%	5%	7%
Finland	11%	-3%	46%	-13%	15%	11%	1%	6%	31%	5%	-10%	27%	10%
Iceland	23%	14%	43%	30%	6%	25%	5%	8%	-3%	39%	34%	23%	14%
Norway	-3%	-17%	16%	-7%	-17%	-1%	8%	25%	20%	9%	7%	13%	8%
Sweden	14%	-2%	6%	13%	-7%	-13%	5%	4%	11%	22%	-2%	21%	4%



VISIT **FINLAND** Denmark: Hotels, holiday resorts, camping sites and youth hostels, AND marinas & holiday cottages

Finland: Hotels, youth hostels, holiday villages and camping sites

Iceland: Hotels, youth hostels, holiday centres, and camping sites, AND guesthouses, apartments, sleeping-bag facilities, lodges in wilderness and private-home accommodation Norway: Hotels, youth hostels and camping sites, AND holiday dwellings

Sweden: Hotels, youth hostels, holiday villages and camping sites, AND commercially arranged rentals in private cottages or apartments