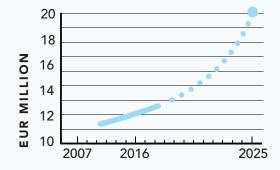
TOURISM IS A GROWING SOURCE OF EXPORT REVENUE AND A SIGNIFICANT EMPLOYMENT PROVIDER IN FINLAND TOURISM HAS A MULTIPLIER EFFECT ON OTHER SECTORS. 1 EURO IN TOURISM ADDS 56 CENTS VALUE TO THE OTHER SECTORS.

# GLOBAL TOURISM GROWS AT AN ANNUAL RATE OF 3%



# 29,000 ENTERPRISES IN 2018

• Tourism also provides employment to skilled people in other fields

• The importance of tourism is significant in remote areas

# IN 2018, TOURISM INDUSTRY EMPLOYED 142,100 PEOPLE

- $\bullet$  Turnover of tourism companies is over  $\notin$  21 billion
- 30% of the employees were young people
- 40,000 new jobs are expected in the industry by 2025

• The industry also employs temporary workers via staffing services.

E.g. it is estimated that total temporary staffing working hours equals 6,000 full-time equivalents in the hospitality industry

### BREAKDOWN OF EMPLOYMENT BY INDUSTRY IN 2018

Food- and beverage-serving service industry 50% Passenger transport 25% Cultural, sports- and recreational industry; travel agencies 14% Accommodation for visitors 11%

### EUR 4.9 BILLION OF EXPORT EARNINGS BY INTERNATIONAL TOURISM IN 2018

• Has doubled since the year 2000

• As big as the total of the high tech export in Finland


#### BREAKDOWN OF TOURISM EXPORT EARNINGS BY PRODUCTS AND SERVICES IN 2017

Passenger transport services 38% Goods (food and other purchases) 24% Food- and beverage-serving services 16% Accommodation services for visitors 11% Sports and recreational services 4% Fuels 3% Cultural services 2% Other consumption 2%

## OVERALL TOURISM CONSUMPTION IN 2018 EUR 15.7 BILLION

# TOURISM'S CONTRIBUTION TO THE GDP IS 2.7%, WHICH MAKES IT

- As big as agriculture and forestry
- 1.5 times as big as the food and drink industry
- Estimated 3.0% of GDP by 2025





### TOURISM IS A GROWING SOURCE OF EXPORT REVENUE AND A SIGNIFICANT EMPLOYMENT PROVIDER IN FINLAND TOURISM HAS A MULTIPLIER EFFECT ON OTHER SECTORS. 1 EURO IN TOURISM ADDS 56 CENTS VALUE TO THE OTHER SECTORS.

23.0 MILLION OVERNIGHT STAYS AT FINNISH ACCOMMODATION ESTABLISHMENTS

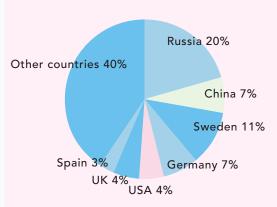


Domestic overnight

stays 69%



### BREAKDOWN OF CONSUMPTION BY FOREIGN VISITORS IN 2018



### SPENDING PER VISIT IN 2018

- 1. China EUR 910
- 2. USA EUR 690
- 3. Australia EUR 689
- 4. South Korea EUR 614
- 5. France EUR 547
- 6. Spain EUR 547
- 7. Kanada EUR 533
- 8. Switzerland EUR 532
- 9. Japan EUR 498
- 10. Italy EUR 486

# **TOURISM EXPORT'S SHARE 2018**

- 5,4 % share of export earnings
- 18 % share of service export earnings
- Tourism is the second biggest service export area
  - Tourism export grows faster than
    - other service export

## IN 2016, INTERNATIONAL CONGRESSES GENERATED REVENUE OF EUR 151 MILLION

- One congress guest spends on average EUR 1,340 per visit (2016)
  - 136 413 congress delegates (2019)

8.5 MILLION FOREIGN VISITORS IN FINLAND IN 2018

Sources: MEAE, Visit Finland, Finavia, UNWTO, Statistics Finland, Bank of Finland, WTTC and MTC. Additional information (in Finnish): www.visitfinland.fi > Tutkimukset ja tilastot



